

AVON & SOMERSET POLICE & CRIME COMMISSIONER

National Police and Crime Measures (Priorities for Policing)

Contribution of Avon and Somerset Police Quarter ending November 2021



Glossary

<u>Action Fraud</u> – is the UK's national reporting centre for fraud and cybercrime where victims should report fraud if they have been scammed, defrauded or experienced cyber crime in England, Wales and Northern Ireland.

ASP – Avon and Somerset Police

Cyber dependent crime – these are offences that can only be committed using a computer, computer networks or other form of information communications technology.

CPS – Crown Prosecution Service.

Domestic abuse – <u>is where a person is abusive towards another, they are personally connected and are 16 years of age or older</u>.

MSG – <u>Most similar groups</u>. These are groups of police force areas that have been found to be the most similar to each other based on an analysis of demographic, social and economic characteristics which relate to crime. They are designated by Her Majesty's Inspectorate of Constabulary Fire & Rescue Service (HMICFRS). The forces 'most similar' to Avon & Somerset are Staffordshire, Derbyshire, Essex, Hampshire, Hertfordshire, Kent and Sussex. Most similar forces.

Neighbourhood Crime – defined in the national <u>Beating Crime Plan 2021</u> as vehicle-related theft, domestic burglary, theft from the person and robbery of personal property.

Patrol - the department of Avon and Somerset Police which has most uniformed officers; these officers attend more incidents than any other department.

PREVENT – is a government-led programme which aims to safeguard vulnerable people from being drawn into terrorism.

<u>Project Bluestone</u> – is the Avon and Somerset Police response to Rape and Serious Sexual Offences. A transformative pathfinder approach being rolled out nationally as part of the cross-governmental improvement plan Operation Soteria.



Reduce Murder and Other Homicide

Measures Summary Local Measures Trend / Outlook **Benchmark** Police recorded Homicide offences Stable 3rd/8 MSG (below MSG average rates) Homicide - 12 Month Rolling Rates Per 1000 Residents 0.016 0.014 0.012 0.01 0.008 0.006 0.004 0.002 Dec Mar Jun Sep Dec Mar Jun Sep Dec Mar Jun Sep Dec Mar Jun Sep Dec Mar Jun 16 16 16 17 17 17 17 18 18 18 18 19 19 19 19 20 20 20 20 21 21 15 16 A&S MSG National

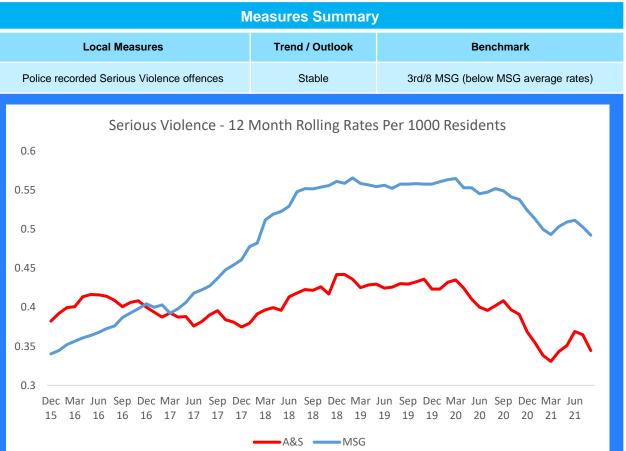
Planned Action to Drive Performance

- Co-ordinated high intensity policing activity in serious violence hotspots, across the ASP force area, utilising <u>Home Office Grip funding</u>. (Grip funding will support intelligence and analytical capacity, to better identify serious violence hotspots and develop problem-solving approaches for those most at risk of violence).
- 2. Enhancement of the existing response policing model to ensure that Patrol resources are deployed more effectively across the ASP force area; thereby ensuring that incoming emergency demand is appropriately serviced.

- 1. There are very low levels of recorded homicide within the ASP force area.
- 2. ASP have comparatively lower rates of homicide compared to our most similar group (MSG) forces.



Reduce Serious Violence



Planned Action to Drive Performance

- Co-ordinated high intensity policing activity in serious violence hotspots, across the ASP force area, utilising <u>Home Office Grip funding</u>. (Grip funding will support intelligence and analytical capacity to better identify serious violence hotspots and develop problem-solving approaches for those most at risk of violence).
- Enhancement of the existing response policing model to ensure that Patrol resources are deployed more effectively across the ASP force area; thereby ensuring that incoming emergency demand is appropriately serviced.
- Enhancement of the Investigations Directorate structure, to ensure that serious violence demand is appropriately allocated to and managed by specialist investigators. The pursuit and prosecution of offenders of serious violence will reduce the likelihood of repeat offending.
- Participation in Operation Sceptre, with the aim of reducing the number of people carrying knives through targeted operational activity, and by engagement with young people surrounding the consequences of knife crime.

- The outlook for serious violence remains stable as we exit the COVID-19 pandemic and restrictions.
- ASP benchmark well against our MSG group of forces, based on rates of serious violence per 1000 residents.
- As part of a national data quality programme, the force have recently been increasing the accuracy of the way that knife crime is flagged and recorded.



Disrupt Drugs Supply and County Lines

Measures Summary									
Local Measures	Trend / Outlook		Benchmark						
Number of all drugs disruptions	Stable		Not available						
Number of county lines disrupted	Stable		Not available						
Number of drug trafficking offences	Reducing		8th/8 MSG (below MSG average rates						
Drug Trafficking Crime - 12 Months Rolling Rates Per 1000 Residents			Drugs and County Lines Disruptions - 12 Months Rolling Rates						
0.7		300							
0.65		250	\frown						
0.6		200							
0.5		150	\mathbf{X}						
0.45	<u>, , , , , , , , , , , , , , , , , , , </u>	100							
0.4	~~~~	50							
0.35	·	0							
0.3 Dec May Oct Mar Aug Jan Jun Nov Apr Sep F 15 16 16 17 17 18 18 18 19 19 2	eb Jul Dec May 20 20 20 21		Q1 2018 Q2 2018 Q3 2018 Q4 2019 Q1 2019 Q2 2019 Q2 2019 Q2 2019 Q3 2010 Q3 2020 Q3 2020 Q4 2020 Q4 2020 Q2 2020 Q4 2020 Q1 2020 Q1 2021 Q1 2021 Q1 2021						
A&S MSG			Drugs County Lines						

Planned Action to Drive Performance

- 1. Co-ordinated high intensity activity, involving crossborder policing resources, to proactively disrupt multiple county lines operating across ASP.
- 2. Enhancement of the existing proactive capability within Remedy, to ensure that drugs supply and county lines within ASP is effectively disrupted. This will include an increase in policing capacity through police officer uplift.
- 3. Continued proactive policing activity in the way that adults, who are at risk of exploitation through county lines criminality, are identified and safeguarded.

Comments

- The force has a lower rate of drug trafficking offences per 1000 residents, compared to our MSG forces and this gap has been growing since mid 2020.
- 2. The reason for this difference is being explored. It could indicate less offending but it could also indicate less proactive identification of the offending or something else in between.

J2 2021



Reduce Neighbourhood Crime

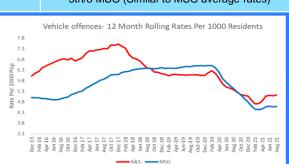
Measures Summary

Local Measures	Trend / Outlook	Benchmark				
Police recorded burglary offences	Moderate Reduction	6th/8 MSG (Similar to MSG average rates)				
Police recorded vehicle crime offences	Stable	6th/8 MSG (Similar to MSG average rates)				
Police recorded robbery offences	Stable	8th/8 MSG (higher than MSG average rates)				
Police recorded theft From the person offences	Stable	5th/8 MSG (Similar to MSG average rates)				
Burglary- 12 Month Rolling Rates Per 1000 Household		Vehicle offences- 12 Month Rolling Rates Per 1000 Residents				

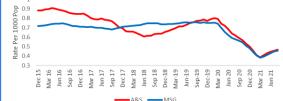


Robbery - 12 Month Rolling Rates Per 1000 Residents









Planned Action to Drive Performance

- Investigation of linked residential burglary series by the force proactive team; thereby ensuring offenders are brought to justice, and reducing the impact that burglary has upon the community.
- Focussed improvement in investigative standards, across all policing functions, supported by the development of a new guidance template for supervisors in completing crimes reviews; thereby improving the quality of investigations and increasing positive outcomes for neighbourhood crime. The pursuit and prosecution of offenders will reduce the likelihood of repeat offending.
- Enhancement of the existing response policing model to ensure that Patrol resources are deployed more effectively across the ASP force area; thereby ensuring that incoming emergency demand is appropriately serviced.

- Recorded neighbourhood crimes were impacted significantly during the COVID-19 lockdown periods, and as a result saw large reductions. Crimes are anticipated to return to normal levels and therefore the outlook is based on 'pre-COVID-19' trends.
- 2. Business robbery rates are three times greater than our MSG force average. ASP have conducted recent assurance activity in this field, and believe that the comparative increase is due to a high level of crime recording compliance in this area.



Tackle Cyber Crime

Measures Summary Local Measures Trend / Outlook **Benchmark** Investigate 100% of all cyber dependant Stable (100%) Not available crime disseminated to forces Provide 100% of all cyber dependant crime Stable (100%) Not available victims with specialist advice Action Fraud Offences Stable Not available No. of Action Fraud offences 1,000 870 900 850 832 779 800 745 700 643 634 600 500 400 300 200 100 0 01/04/2021 01/05/2021 01/06/2021 01/07/2021 01/08/2021 01/09/2021 01/10/2021

Planned Action to Drive Performance

 Promotion of fraud-awareness, linking to national campaigns, to increase public understanding of offending methods and to deliver appropriate crime prevention advice.

Comments

 There is no local measurement similar to the national measures, which focus on 'Confidence in the law enforcement response to cyber crime' and 'the percentage of businesses experiencing a cyber breach or attack'. Both of these measures are captured at a national level.



Measures Summary

Local Measures	Trend / Outlook		Benchmark					
Overall victim satisfaction rate	Stable		Not available					
Hate crime victim satisfaction rate	Small reduction		Not available					
Violent crime victim satisfaction	Stable		Not available					
Burglary victim satisfaction	Stable		Not available					
Victim Satisfaction Rates - Whole Experience and (2019 - 2021) 78.0% 77.0% 76.0% 75.0% 74.0% 73.0% 72.0% 72.0% 72.0% 72.0% 72.0% 72.0%	66.0% 65.0% 64.0% 63.0% 62.0% 61.0% 61.0% 60.0% 93.0% 58.0% 58.0% 57.0% 56.0%	86.0% 84.0% 82.0% 80.0% 78.0% 76.0% 74.0% 72.0% 68.0% 66.0%			n Satisfac ns to Sept 71.8%	tion Rate 2021) 78.4%	75.5%	
910 910 910 910 910 911 910 910 910 910	Ho. Otho.	64.0% -	Burglary	Dwelling Burglary	Hate Crime	Violent Crime	Anti-social Behaviour	

Planned Action to Drive Performance

- Delivery of Project Bluestone, and the implementation of specialist teams dedicated to the investigation of rape and serious sexual offences (RASSO). This will clearly support victims of domestic abuse-related RASSO.
- 2. Focused activity, by all investigators in ASP, to complete an online training package covering relevant areas of the <u>Victims Code of Practice</u>.
- 3. Focused activity, by all investigators in ASP, to increase compliance with the Victim's Code of Practice, through the delivery of mandatory investigative updates for victims of crime.
- 4. Delivery of refresher training for all officers and staff in the Detainee Investigation Team, surrounding the criteria for and assurance of Domestic Violence Protection Orders, that provide protection for victims of domestic violence.
- 5. Development of an improved way of working within the Incident Assessment Unit to ensure that, wherever additional victim-based crimes are identified, they are correctly recorded at the earliest opportunity.

- 1. Overall victim satisfaction is stable in ASP.
- 2. Dwelling burglary victim satisfaction remains strong in ASP.
- There is currently no robust domestic abuse victim satisfaction survey currently in place, due to the clear challenges in dealing with sensitive and vulnerable victims.



Better Criminal Justice Outcomes for Rape Cases

Measures Summary Local Measures Trend / Outlook Benchmark Volume of Rape referrals to CPS Moderate Increase Not available Charge volumes for Rape offences Moderate Increase Not available Charge rate for Rape offences Stable 8th/8 MSG (below MSG average rates) 12 Month Rolling Rape 'Charge and Summons' Volume 12 Month Rolling Rape CPS pre-75 charge Referral Volumes 70 70 65 60 55 50 55 45 50 40 35 45 1, 1012, 101

Planned Action to Drive Performance

- Delivery of Project Bluestone, and the implementation of specialist teams dedicated to the investigation of rape and serious sexual offences (RASSO). (Project Bluestone proposed the development of a 'gold standard' framework for the investigation of RASSO, using specialist investigators to enhance victim contact and disrupt persistent offenders).
- 2. Development of an improved way of working within the Incident Assessment Unit to ensure that, wherever additional victim-based crimes (including RASSO) are identified, they are correctly recorded at the earliest opportunity.

Comments

. There has been a clear recent increase in both CPS pre-charge rape-referrals and police charges.